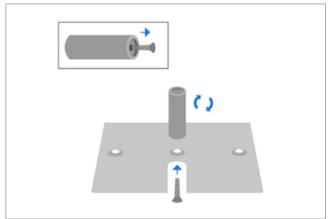
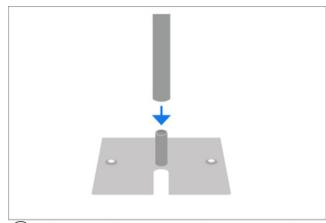
HOW TO SET UP PIPE & DRAPE

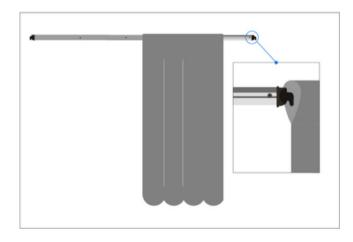


1) Remove the screw from the bottom of the pin. Place the screw through the desired pin hole on the base and tighten the pin until secure.

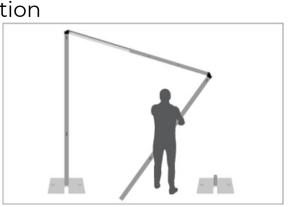


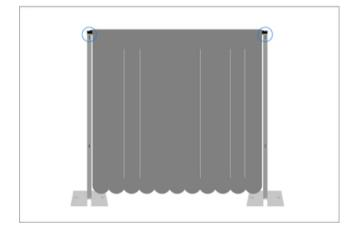
2 Place the Upright over the pin.

If using pole covers for the uprights, put these on now.



③ String drape onto the Drape Support (CROSSBAR)before hanging*I like to do 4-5 panels per 10ft section





4 Attach each Hook End of the Drape Support to the top of the Upright

PLAN IN 10FT SECTIONS

